# FSP CENTRIFUGAL PUMP



### **AMERICAN STAINLESS PUMPS**

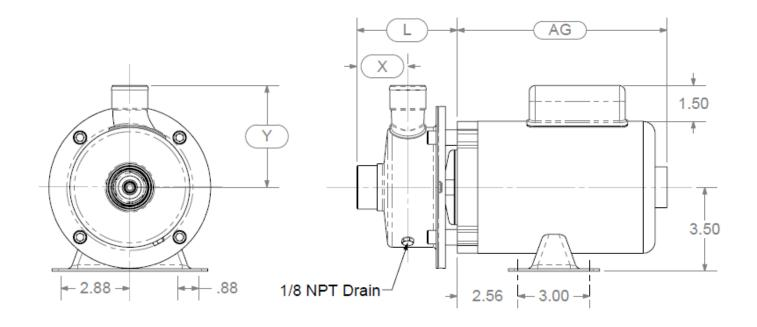
STAINLESS STEEL PUMPS FOR THE COMMERCIAL MARKETPLACE

## FSP CENTRIFUGAL PUMP

- Flow Rates up to 70 gpm
- System pressures up to 50 psig
- Temperatures up to 250° F
- Impellers produce up to 29.5 psig
- Our smallest and least expensive pump
- Close Coupled End Suction Centrifugal Pumps for the Commercial Marketplace
- Stamped Stainless components provide high efficiencies
- Thick nozzles prevent distortion when piping



# **FSP Dimensions**With Footed Motor



<sup>\*</sup> Dimensions may vary by motor manufacturer or motor enclosure. Ideally, weights and dimensions listed are the largest for each motor horsepower size likely to be encountered. More detailed "Certified for Construction" drawings are available upon request.

									Ship			Ship
							AG	AG	Wgt.	AG	AG	Wgt.
						Motor	ODP	ODP	ODP	TEFC	TEFC	TEFC
Size	Suction	Discharge	L	Χ	Υ	HP	1Ø	3Ø	1Ø//3Ø	1Ø	3Ø	1Ø//3Ø
						1/2	9.1	8.3	29 // 25	9.3	12.1	28 // 25
						3/4	9.6	8.7	32 // 26	9.8	12.0	35 // 26
FSP	1.25 NPT	1.0 NPT	4.2	2.1	4.3	1.0	9.8	8.7	34 // 27	10.0	11.6	37 // 27
						1.5	10.3	9.1	39 // 29	10.5	13.6	43 // 40
						2.0	10.3	9.5	40 // 33	10.8	14.4	45 // 46

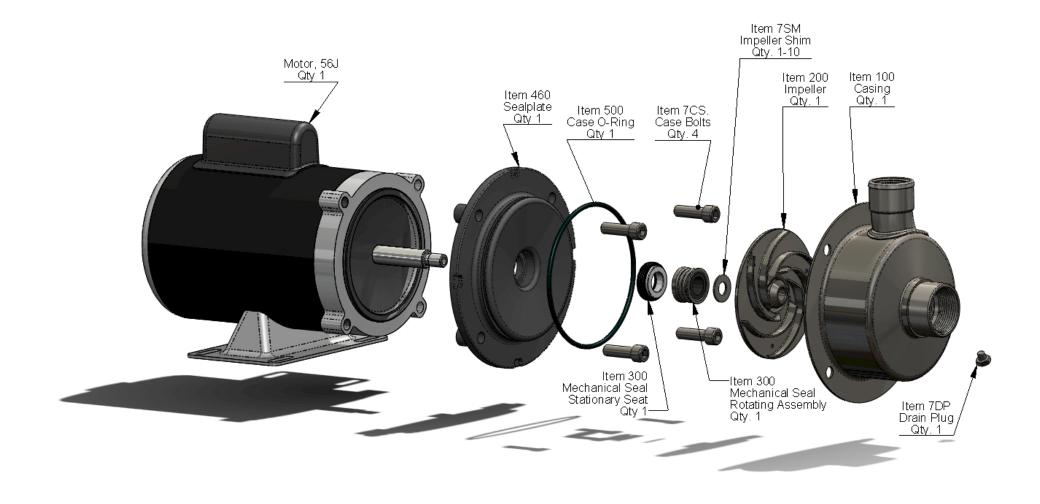
All dimensions in inches  $\pm$  1/16". Shipment weight includes packaging.



#### **AMERICAN STAINLESS PUMPS**

Stainless Steel Pumps for the Commercial Marketplace

## Model FSP Exploded View





Rev. Date

9/21/2018

#### **FSP and SSP and 7SP Catalog Number Nomenclature**

C 1 56 25 B 1 T 1 X Sample code for a model SSPC, size 1x1.25

with a 5.75" diameter impeller, 0.250 Vane height (at 4.38" diameter),

Carbon/Ceramic/Buna Type 6 mechanical seal,

with a 1 HP, TEFC, 1/60/115-230V motor, and with a special construction code letter.

S = SSP: Open Impeller, 304SS Pump, 6 inch case, threaded connections C = SSPC: Closed Impeller, 304SS Pump, 6 inch case, threaded connection	
C = SSPC: Closed Impeller, 304SS Pump, 6 inch case, threaded connection	
2 CC. C.	ıS
D = 7SP: 304SS, 7 inch case, threaded connection	

2nd Symbol	Size Code	1 = 1.0" x 1.25" NPT
	Discharge x Suction	2 = 1.5" x 2.0" NPT (SSP Only)
	Discharge x Suction	3 = 1.0" x 1.25" NPT (7SP Only)
	Discharge x Suction	4 = 1.5" 3A sanitary connections

3rd & 4th Symbol	Impeller Diameter	Digits indicate impeller diameter in inches, and eighths of an inch.
		Examples: $43 = 4$ and $3/8 = 4.38$ ", $56 = 5$ and $6/8 = 5.75$ "

5th & 6th Symbol	Impeller Vane	Two digits indicate vane height at 4.38" diameter, as indicated on performance
	Height (at a	curve. Ex: 25 indicates an average vane height of approximately 0.250 inch at
	reference '	4.38".
	diameter of 4.38")	(Note: if the impeller diameter is larger than 4.38", the vane height at the outside

7th Symbol	Mechanical Seal	Type 16			Type-16 o-ring me	ount
	Type & Materials	B = Car/Cer/Buna	Stock	(Std.)		
Material Index		E = Car/Cer/EPR	Stock			
Material Format:		V= Car/Cer/Viton	Stock		L = Car/SiC/Buna	
Rotating Face / Station	onary Face / Elastome	4= Car/SiC/Viton	Stock		M= Car/SiC/EPR	Stock
Car = Carbon		5= Car/SiC/EPR	Stock		N = Car/SiC/Viton	
Cer = Ceramic		6= SiC/SiC/Buna	Stock		P = SiC/SiC/Buna	Stock
SiC = Silicon Carbide	e	7= SiC/SiC/EPR	Stock		R = SiC/SiC/EPR	Stock
		8= SiC/SiC/Viton	Stock		T = SiC/SiC/Viton	Stock
		X = Special				
	Note: Standard case	e and impeller o-ring	g materia	I will mate	ch seal elastomer a	s selecte

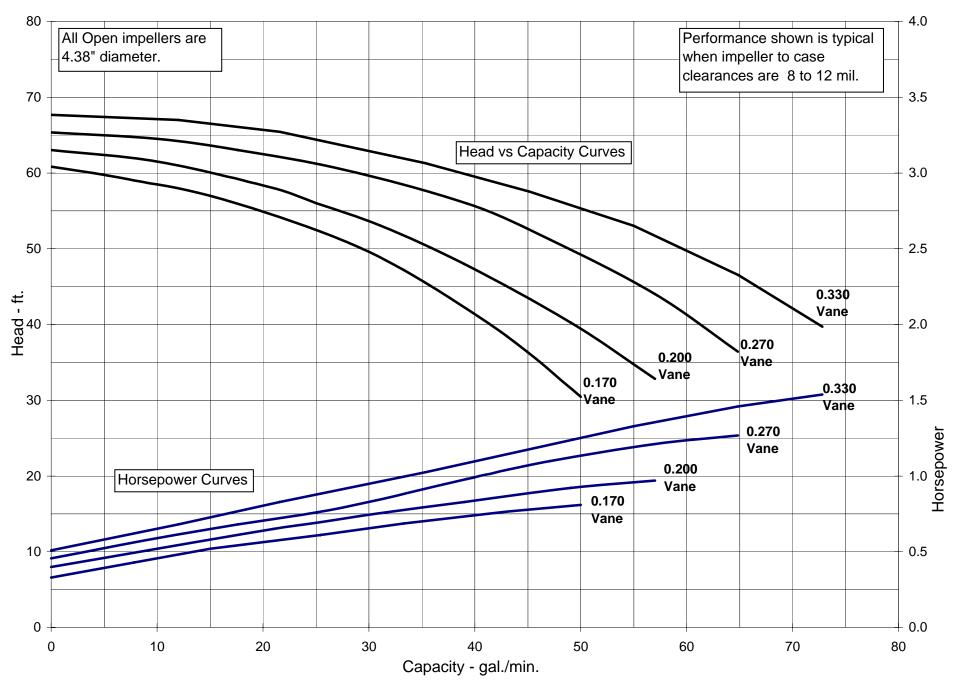
8th Symbol	Motor HP	A = 1/3 HP	1 = 1 HP	3 = 3 HP	
		B = 1/2 HP	E = 1.5 HP	5 = 5 HP	
		C = 3/4 HP	2 = 2 HP	7 = 7.5HP (non-stock)	

9th Symbol	Motor Enclosure	D = Dripproof	X = Explosion Proof	V = TENV
		T = TFFC	W = Washdown Duty	S= Stainless Steel Motor

10th Symbol	Motor Power	Power Rating	3500 RPM	1750 RPM	2900 RPM
	Details	1/60/115-230V	1	Α	
		1/60/230V	2	В	
		3/60/208V	8		
		3/60/230-460V	3	С	
		3/60/460V	4	D	
		3/60/575V	5	Е	
		1/50 or 1/60 (dual)	V	G	V
		3/50 or 3/60 (dual)	S	U	S
		Special	X	Х	Х
		1/50/110-220V			W
		1/50/220V			Υ
		3/50/380V			Z

11th Symbol & Up	Special Construction Codes:	
	Consult factory for special	= Stainless Steel Base (no symbol)
	pricing. May indicate a	F = Footed Motor
	restricted OEM code.	S = Motor Shaft is 300SS
		X = Special - Consult factory with serial number
		W = welded impeller (no braze)
		V = VFD capable

#### FSP Performance at 3500 RPM





### **AMERICAN STAINLESS PUMPS**

Stainless Steel Pumps for the Commercial Marketplace

